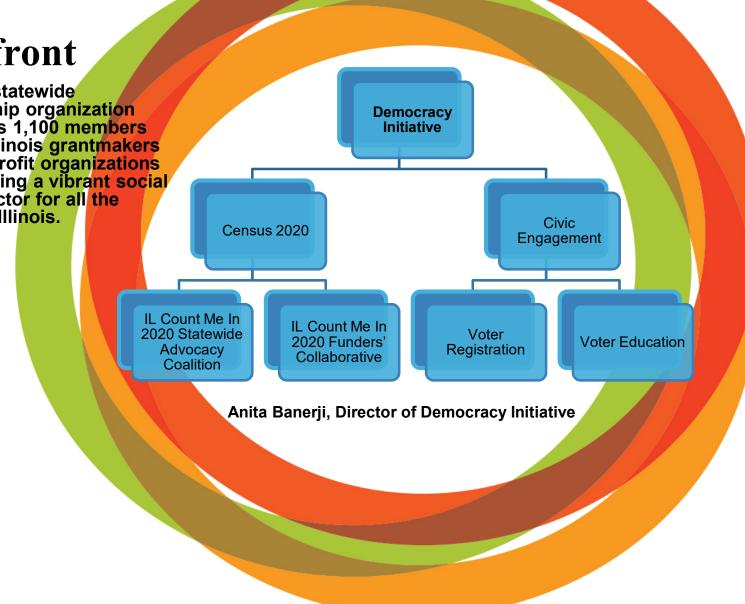
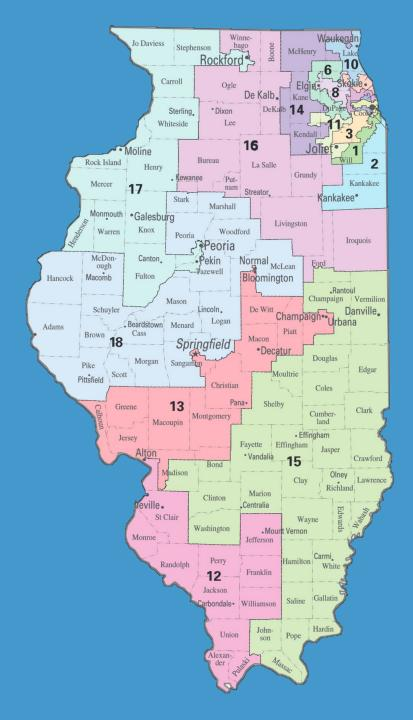
IL Count Me In 2020 Presentation

July 19, 2019 #ILCountMeIn2020

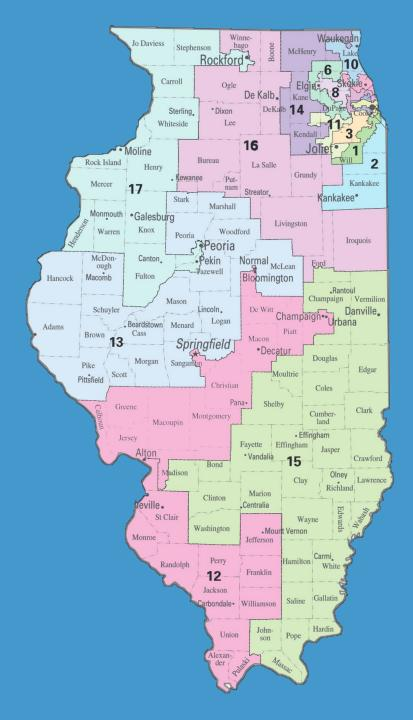
Forefront

We are a statewide membership organization that serves 1,100 members who are Illinois grantmakers and non-profit organizations in supporting a vibrant social impact sector for all the people of Illinois.





This is Illinois' Congressional Map right now.



Imagine Illinois Iosing a Congressional district.



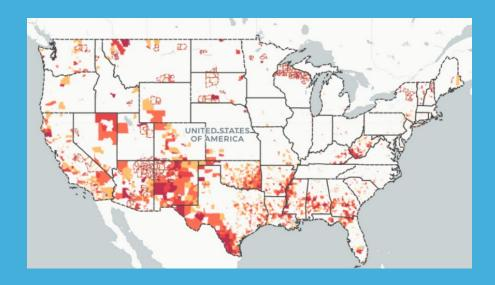
Now imagine what will happen if we lose 2, which is what could happen if everyone isn't counted.

Why is Census Data Important?

- Steven Romalewski CUNY Hard to Count Mapping Tool <u>https://www.censushardtoc</u> <u>ountmaps2020.us/</u>
- Congressional representation







Importance of the Census

- Federal funds are distributed based on Census data
- Andrew Reamer Study Counting for Dollars 2020: The Role of the Decennial Census in the Geographic Distribution of Funds

https://gwipp.gwu.edu/countingdollars-2020-role-decennial-censusgeographic-distribution-federal-funds THE GEORGE WASHINGTON INSTITUTE OF PUBLIC POLICY

THE GEORGE WASHINGTON UNIVERSITY

WASHINGTON, DC

Counting for Dollars 2020


16 Large Federal Assistance Programs that Distribute Funds on Basis of Decennial Census-derived Statistics (Fiscal Year 2015)

United States

Total Program Obligations: \$589,695,029,211 Per Capita: \$1,838 (see note on proper use)

CFDA #	Program Name	Dept.	<u>Type</u>	Recipients	Obligations
93.778	Medical Assistance Program (Medicaid)	HHS	Grants	States	\$311,975,766,352
10.551	Supplemental Nutrition Assistance	USDA	Direct	House-	\$69,489,854,016
	Program (SNAP)		Pay	holds	
93.774	Medicare Part B (Supplemental Medical	HHS	Direct	Providers	\$64,176,725,988
	Insurance) – Physicians Fee Schedule		Pay		
	Services				
20.205	Highway Planning and Construction	DOT	Grants	States	\$38,331,904,422
14.871	Section 8 Housing Choice Vouchers	HUD	Direct	Owners	\$19,087,549,000
			Pay		
84.010	Title I Grants to Local Education Agencies	ED	Grants	LEAs	\$13,859,180,910
10.555	National School Lunch Program	USDA	Grants	States	\$11,560,852,485
84.027	Special Education Grants (IDEA)	ED	Grants	States	\$11,233,112,681
93.767	State Children's Health Insurance	HHS	Grants	States	\$11,089,152,000
	Program (S-CHIP)				

Each State stands to lose an average of \$1,800 per year for each person who goes uncounted. For Illinois, this could be close to \$1,400 a person, per year.



These are some of the services funded by money we receive based on our census count.

HOW DOES AN UNDERCOUNT HAPPEN?

HARD-TO-COUNT POPULATIONS

UNDOCUMENTED INDIVIDUALS

RURAL COMMUNITIES

IMMIGRANT COMMUNITIES

LOW-INCOME COMMUNITIES RENTERS

CHILDREN UNDER 5

THE HOMELESS

PEOPLE OF COLOR

SENIORS

CHALLENGES TO THE 2020 CENSUS

TECH

First "high-tech" census

- Cyber-security risks
- Digital divide



FUNDING




 Budget shortfalls
Lack of funding for Census outreach/education



Incomplete testingLeadership vacuum





 Disinformation and Misinformation
Citizenship question

HOW CAN WE GET AN ACCURATE COUNT?

TRUSTED MESSENGERS AND EFFECTIVE MESSAGES

LIBRARIES ARE TRUSTED MESSENGERS

LIBRARIES ENGAGEMENT IN 2020 CENSUS



 Prepare for increased activity on computers and internet as people may fill out the Census using the internet or computers in the library • People can use libraries to apply online for Census jobs

LIBRARIES ENGAGEMENT IN 2020 CENSUS



 Participate in Complete Count Committees
Through events, programs, brochures, and more, libraries can provide accurate information on the Census to fight against misinformation, disinformation, and scams
Libraries can also share information and raise awareness about the

2020 Census, particularly to hardto-count communities by sharing

handouts, brochures, and more at

events and programs

Census 2020 Efforts National and State Partners



National	Partners	Statewide Efforts			
01	02	03	04	05	
Funders Committee for Civic Participation (FCCP) •Funders Census Initiative – Leadership team	Leadership Conference on Civil and Human Rights	Illinois Complete Count Commission	IL Count Me In 2020 Statewide Advocacy Coalition • IL Count Me In 2020 steering committee	IL Count Me In 2020 Funders' Collaborative	





IL COUNT ME IN 2020 EFFORTS

IL Complete Count Commission

IL Count Me In 2020 Statewide Advocacy Coalition

- Communications/Messaging Working Group
- Policy Concerns Working Group
- State Appropriations Working Group
- Get Out the Count Working Group

IL Count Me In 2020 Funders' Collaborative





IL Count Me In 2020

Contact: Anita Banerji Director, Democracy Initiative Forefront abanerji@myforefront.org



myforefront.org

ilcountmein2020.org

